RESEARCH ARTICLE

OPEN ACCESS

ISSN: 1874-3501

Constructing a Novel Instrument to Measure Social-Emotional Self-Regulation in Students Aged 8-18



Simon P. Walker^{1,2,*} and Jo Walker²

¹Graduate School of Education, University of Bristol, Bristol, United Kingdom ²STEER Education, Bradford on Avon, United Kinadom

Abstract:

Background: The authors identified a need for instruments that measure a task model of self-regulation as opposed to an emotion model of self-regulation. Such instruments are particularly applicable to student populations.

Objective: This paper explains the construction of one such instrument, Steer Tracking. A four-factor bi-polar conceptual model of four necessary self-regulatory tasks is presented: Trust of Self, Trust of Others, Self-Disclosure and Seeking Change.

Methods: A novel assessment method was developed, requiring a participant to imagine a mental space in which they perform the four self-regulatory tasks. The instrument was deployed in populations of students aged 8-18 attending UK primary and secondary schools. Principal Component Analyses evaluated the proposed four-factor structure across two age groups: 8 to 12 years olds (n = 2171) and 13 to 18 years old (n = 658). A Support Vector Machine (SVM) model in a separate sample (n = 2518) evaluated the assessment's utility in identifying students who display risk on three wellbeing measures: experiencing bullying, thinking about or engaging in self-harm, and struggling to cope with pressure at school.

Results & Discussion: Analyses provided initial support for the validity of the conceptual model and its ability to identify at-risk students. Key instrument features such as non-standardisation and generalised *versus* in-school comparison are explained.

Conclusion: Application, relevance and potential benefits of the Steer Tracking instrument for educators and school managers are explored.

Keywords: Self-regulation, Social-emotional, School, Student, Assessment, Trust, Self-disclosure, Seeking change.

© 2024 The Author(s). Published by Bentham Open.

This is an open access article distributed under the terms of the Creative Commons Attribution 4.0 International Public License (CC-BY 4.0), a copy of which is available at: https://creativecommons.org/licenses/by/4.0/legalcode. This license permits unrestricted use, distribution, and reproduction in any medium, provided the original author and source are credited.

*Address correspondence to this author at the STEER Education, Bradford on Avon, United Kingdom; Tel: +44 07533340095; E-mail: spw762@gmail.com

Cite as: Walker S, Walker J. Constructing a Novel Instrument to Measure Social-Emotional Self-Regulation in Students Aged 8-18. Open Psychol J, 2024; 17: e18743501284736. http://dx.doi.org/10.2174/0118743501284736240327051824



Received: November 22, 2023 Revised: January 28, 2024 Accepted: February 14, 2024 Published: April 19, 2024



Send Orders for Reprints to reprints@benthamscience.net

1. INTRODUCTION

Social-emotional self-regulation has been defined as "taking in information, weighing choices and consequences, and making adaptive choices to attain a particular goal" [1]. There is considerable longitudinal research to evidence that early self-regulation is associated with future psychological functioning, social

competence and academic outcomes [2, 3]. As such, self-regulation is fundamental to school readiness and underlies positive psychosocial development [4].

Existing self-regulation self-report instruments have been predominantly built on an emotion-regulation model. Measures identify the subject's management of negative (and some positive) emotional states, for example, anxiety, sadness and anger. Prominent examples include the Emotional Regulation Questionnaire (ERQ) [5], Cognitive Emotion Regulation Questionnaire (CERQ) [6], Difficulties in Emotion Regulation Scale (DERS) [7], and Children's Emotion Management Scale (CEMS) [8]. Some instruments, such as CERQ, categorise the mental strategies used by the subject to manage their emotional state. For example, Self-blame, Other-blame, Rumination, Catastrophizing, Putting into perspective, and Positive refocusing.

As an alternative to emotion regulation, self-regulation can also be understood as the maintenance and adaptation of the self in relation to others around you. This concept focuses on the tasks which are required to maintain and negotiate inter-personal relations. For example, one task may be to retain a sense of distinctiveness in the relationship; another may be to establish a bond of trust; another may be to explore novel opportunities together; another may be to manage boundaries around personal information and self-disclosure. Tasks are formative towards one's behaviours, constructive to one's identity and ecological in being a response to the environment one finds oneself in.

Because of the specific context of education, there may be particular utility in developing self-report instruments which are able to measure the development of self-regulation in students [9]. Students are in a period of self and social formation during adolescence within which self-regulation is specifically relevant [1]. They are engaged in a school environment which has a duty of care to have a positive impact on their formation; a means of measuring that impact would, therefore, be of benefit.

A novel instrument would be required to measure self-regulation as task management within schools. In this paper, we set out a novel four-factor model of self-regulation related to tasks. We then explain an assessment - Steer Tracking - developed to measure the self-regulation of these tasks in students between the ages of 8 and 18. We present two studies with samples of UK primary and secondary school students which demonstrate the validity of the four factor structure and the practical utility of the Steer Tracking instrument. Finally, we consider its potential application to support mental health management in schools.

1.1. A Four-factor Model of Self-regulation

The authors conducted literature reviews to identify tasks necessary for healthy social-emotional self-regulation. We gave priority to concepts that shared three common features: empirical foundation; clarity and accessibility of meaning to a potential lay person; logical conceptual coherence when related to the other concepts under consideration. The purpose was to arrive at an overall model that was both evidentially robust but also useable by a lay person. The potential praxis of the instrument in the field as a utility was central to its design methodology.

Four factors are defined and summarised in the sections below and described further elsewhere [10-14].

These four tasks were identified as necessary components of social-emotional self-regulation but should not be regarded as an exhaustive list of self-regulatory domains:

- Self-Disclosure: the degree to which a person chooses to share or hold back their thoughts, feelings, ideas and opinions
- Trust of Self: the degree to which a person trusts or questions their own qualities, skills, ideas and opinions
- Trust of Others: the degree to which a person trusts or questions others' qualities, skills, ideas and opinions
- Seeking Change: the degree to which a person seeks to bring about or reduce change, novelty and risk

1.1.1. Self-Disclosure

Self-Disclosure is a process of communication through which one person reveals themself to another [15]. It comprises everything an individual chooses to tell the other person about themself, making themself known to the other [16].

Being able to purposively self-disclose to another is widely recognised as an important component of a young person's development. Some psychologists would say that self-disclosure serves not only as an indicator of a healthy personality, but also as a means by which one may be achieved [17]. Seminal research shows that young infants are capable of some management of self-disclosure, internalising their feelings whilst choosing to display something different to those around them [18]. Maturation improves self-monitoring skills enabling children to reflect on the consequence and purpose of disclosing aspects of themself in different contexts and to different people [19]. Self-disclosure is "intrinsically rewarding" [20] and associated with positive relationship development [21, 22]. In contrast, the intentional keeping of secrets is associated with both intra- and inter-personal costs, including stunted psychosocial development [23].

Self-disclosure is likely to include the sharing of feelings as well as personal ideas and thoughts. To function healthily, it is suggested a person needs at least one significant relationship in which they can disclose to a very significant degree [24]. Self-disclosure between peers and with trusted adults provides young people with foundational experiences that equip them with the skills to form appropriate levels of intimacy within their later relationships [25].

While self-disclosure is beneficial to healthy adolescent functioning, and particularly the initiation, maturation and sustaining of close relationships [26, 27], the ability to purposively choose to hold back from disclosing aspects of ourselves to others is also an important developmental goal of childhood and adolescence [19, 21]. Indeed, choosing when to disclose, what to disclose and to whom is critical in the formation of healthy relationships [25]. For instance, sharing overly personal information may lead to social rejection [21]. Sharing negative experiences and emotions can lead to emotional reactivation and prolong the negative state [27]. Within relationships, the

reciprocal sharing of problems and negative feelings ("corumination") can be associated with depressive symptoms [28].

High self-disclosure also has implications for personal safety, particularly online. Increasingly, adolescents use the internet both to interact with their peers and form relationships with people they have never met in person [29]. Dangers of inappropriate self-disclosure online include cyberbullying, harassment, and possible victimisation [30]. Children and adolescents who develop a strong bias towards high disclosure may lack the self-monitoring to avoid putting themselves, or others, at risk.

1.1.2. Trust of Self

We trust our own qualities, skills, ideas and opinions when we place value upon who we are. We recognise ourselves as distinct and expect others to notice, value and respect our contribution in the world. In trusting our qualities, skills, ideas and opinions, we exhibit a favourable evaluation of ourselves. In questioning these qualities we exhibit a less favourable evaluation of ourselves; we see ourselves as less distinct, and are less expectant of being noticed and valued in the world.

Trust of Self is a model of relational self-definition rather than self-esteem. Whilst self-esteem describes an intrinsic sense of self-worth [31], self-definition is related to self-concept and describes the degree to which one sees oneself as distinct from others around you. Self-definition incorporates the concept of closedness and autonomy. To have a high Trust of Self is to be strongly self-defined, independent of, and closed to others' evaluations. To have a low Trust of Self is to be weakly self-defined, dependent on, and open to others' evaluations.

Though the two concepts are distinct, self-esteem can contribute to self-definition. Leary and colleagues provide evidence that children with higher self-esteem have an implicit assumption that they are relationally acceptable to others; when faced with critical feedback, these children are more likely to rebuff it [32]. Recent reviews and meta-analyses affirm that healthy self-esteem is longitudinally associated with positive relationship development [33, 34].

Within our bi-polar model of self-regulation, biases towards either high or low Trust of Self may be associated with poor social-emotional development. High Trust of Self may be informed by a child's appropriate understanding of their qualities, skills, ideas and opinions, yet it can also be informed by an inflated, superior view of self. In the same way, a child's low Trust of Self may be influenced by an inaccurate perception of their qualities, skills, ideas and opinions which diminishes their sense of value.

People with elevated views of themselves sometimes exhibit socially undesirable interpersonal behaviours such as interrupting and talking over others [35]. They can alienate others who see them as haughty, conceited or snobbish [36], and may exhibit narcissistic traits which contribute to behavioural problems [37] that are, in turn, associated with negative psychosocial outcomes [38].

Conversely, children with lower Trust of Self may have

an implicit assumption that they are less relationally acceptable. This may manifest as greater rejection sensitivity, which is detrimental to psychological wellbeing [39]. When faced with critical feedback, these children may be more likely to assume some deficit on their part, potentially manifesting in a set of defensive behaviours which manage the perceived threat of rejection [40]. Children who anticipate rejection may adapt their behaviour to increase relational acceptance. As such, they might offer different and less stable social performances to different audiences [41].

1.1.3. Trust of Others

A central component of children's psychosocial functioning is the development of interpersonal trust [42]. When we trust others, we see them as supportive of our needs. We believe that the requests they make of us are of good intent and will benefit us, so we are responsive to their requests. By extension, children's interpersonal trust facilitates positive relationships with peers and teachers [43] and is associated with school adjustment [44].

Attachment theorists suggest that the degree to which we trust or question others is shaped by our early attachments with caregivers which form working models of future relationships [18, 45]. However, these internal working models can change in response to impactful life events and aspects of the family dynamic including parentchild communication, family conflict, and parental separation [46-48].

Research indicates that a child's trust of their caregiver to meet their needs has a significant impact on a child's subsequent emotional self-regulation [48, 49]. Over time, effective emotional self-regulation gives children and adolescents a repertoire of skills including the ability to find healthy strategies to deal with uncomfortable feelings, exhibit impulse control, delay gratification, inhibit inappropriate responses in social situations, and resist distraction [50, 51, 43, 44].

However, children who have an implicit trust in the availability of others are not necessarily advantaged. If a parent leaps in to protect their child from conflict or distress, this over-involvement may deny their child the opportunity to develop self-confidence and leadership skills [52] and may contribute to the emergence of depression and anxiety [53]. If an adolescent becomes expectant of a teacher's responsibility to instantly support them they are unlikely to develop the self-efficacy essential for high performance [50].

Low Trust of Others can also have deleterious effects. Children who experience their early caregivers as less emotionally available are likely to exhibit a reluctance to rely on others to acknowledge, support and regulate their emotional state [48]. They are more likely to develop a repertoire of self-reliant strategies, which may have a limiting impact on their social-emotional development [48, 54] and later self-regulation [50, 51].

Indeed, there is a body of research to support that both polar high and low levels of interpersonal trust are detrimental to psychosocial development [55]. Rotenberg and colleagues have demonstrated that, compared to children in the middle range of trust beliefs, those with very high or low levels of trust exhibit lower social skills, face greater peer rejection, experience more interpersonal aggression, and spend more time alone [56]. These findings support the "centralist approach to trust", in which trusting "too much" or "too little" is associated with poor emotional and social functioning [57].

1.1.4. Seeking Change

The task of managing the interplay between change and stability is something that we do every day from early childhood [58]. An infant uses a range of seeking behaviours to seek proximity from their caregiver, while also detaching from them to explore their world [59].

Healthy development requires change and risk, as well as stability and predictability. Teaching children and adolescents to optimally self-regulate their response to change and risk is crucial in supporting their mental health, social competencies and achieving good learning outcomes [60].

Children and adolescents with a fixed bias towards high Seeking Change will direct their attention towards what they do not yet have. Their drive for change may be fuelled by a desire for novel sensation seeking: to experience something new and exciting, or feel a sense of thrill or anticipation [61, 62]. Such young people may struggle to develop perseverance and stamina when tasks are challenging, or sustain attention and focus [63]. They may exhibit poor impulse control, and be less able to monitor and regulate their emotional responses [64], which contributes to poor school adjustment [65]. They may struggle to delay gratification with negative consequences; studies evidence that children and adolescents who struggle to delay gratification are more likely to use cigarettes, alcohol, and drugs and underperform academically [66, 67]. They may gravitate towards highly arousing or risky situations [68], something that the teenage brain is particularly predisposed towards, especially in the company of their peers [69].

In contrast, some children and adolescents exert their influence to reduce change and risk; they seek security, stability, predictability and consistency. In seeking to

reduce change, a child or adolescent exerts control to make their world more predictable. Children who develop a fixed bias toward reducing change may withdraw from novel situation and may be timid, fearful, and shy with unfamiliar people [70], exhibiting a heightened risk of developing social anxiety [71, 72]. Such children may lack the resilience to cope with risk, change or uncertainty [73]. They may also be more prone to internal rumination and fixating on concerns, which ultimately will increase their levels of anxiety [74].

1.2. An Ecological Understanding of Self-regulation

Importantly, the proposed four factor model of self-regulation is ecological. It presupposes that healthy self-regulation is not fixed but rather relies on the ability to adjust one's Trust of Self, Trust of Others, Self-Disclosure, and Seeking Change according to the circumstances. This ability to adjust gives a person the ability to flexibly and appropriately respond to the situation at hand. Flexibility is contrasted with having a fixed position or bias (either high or low) for any single factor. A fixed position presents as a habitual and unchanging response pattern, which can lead to mis-reaction to the signals of people and situations around you.

To self-regulate flexibly and ecologically, an adolescent must pay attention to the cues around them, as well as their own internal cues, and make a judgement about whether this is a time to, for example, trust or question themselves. For instance, a student may need to lower their Trust of Self when engaging in an unfamiliar topic in order to be open to guidance, but then increase their Trust of Self when standing on a stage, presenting confidently to an audience.

Structurally, each factor is therefore construed as a bipolar scale that a person must learn to regulate. For example, as depicted in Fig. (1), a child with a fixed bias of low Self-Disclosure would endorse that they always keep their thoughts to themselves, while a child with a fixed bias of high Self-Disclosure would endorse that they never keep their thoughts to themselves. Either can have negative consequences for social-emotional development. Alternatively, a child demonstrating healthy, context-dependent flexibility would endorse that they can choose when to share their thoughts with others and when to keep their thoughts to themself.

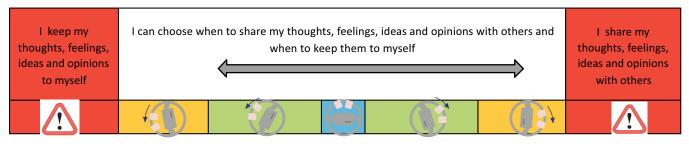


Fig. (1). Graphic of the conceptual bipolar scale for each factor, in this case, self-disclosure.

An analogy of steering a car can be employed: an individual who develops a persistent bias in their self-regulation may be subject to a higher risk of crashing on the social-emotional road. In this analogy, self-regulating the four tasks is akin to steering safely and appropriately on the social-emotional road. Students who can steer are able to adjust their social-emotional responses appropriately to their situation, thus reducing their social and emotional risks.

1.3. Using Imagination to Measure Ecological Selfregulation

Having defined a conceptual model, we needed a method for measuring a subject's self-regulation of these four tasks. Because tasks are neither traits nor states but are choices made in response to circumstance, they may be conscious or unconscious. It is, therefore, important that the measure does not rely upon a conscious perception and articulation of a subject's self-concept by asking subjects to report on their historic attitudes or behaviours. Rather, this measure should prime subjects to make choices in real-time response to relational contexts.

An instrument designed to recruit the subject's imagination is therefore well-suited to our self-regulation model. The imagination may provide the de-coupled mental environment in which experimental actions, choices and thoughts are simulated, played out, selected or inhibited [75-77]. Studies have identified the link between decision-making and imagination; Decety and Grezes find that imagination plays a central role in organising our behaviours [75], and Schacter and colleagues present evidence that the brain projects forward a method of self-operation prior to then enacting that projected sequence, serving as a route map directing action [78, 79].

There is also evidence that imagination integrates with other circuits in the executive function system, which provide a mechanism for self-regulatory decision making, attentional focus and effortful control [80]. Brain imaging research using fMRI techniques has described the role that imagination plays in mental tasks associated with goal setting, self-representation and self-organisation and prospective, future memory [81]. Sub-regions within the hippocampus play various roles in the mental simulation of possible events and actions [78, 79, 82].

The involvement of the imagination in self-regulation suggests that utilising imaginative processes may be a useful method to measure a subject's ability to self-regulate. Rather than (traditionally) asking a subject to review how they self-regulate in different scenarios, it may be possible to prime a subject with imagined scenarios and trigger an imagined response which itself reveals their capacity to self-regulate. On this basis, a novel instrument named "Steer Tracking" was developed as an imagination-based measure of ecological self-regulation. The name is derived from the task of steering each factor, as well as the name of the entity funding the research.

1.4. Steer Tracking: A Novel Four Factor Measure of Ecological Self-regulation

We began to develop Steer Tracking in 2012. Item wording was evolved through a series of trials with student samples testing the accessibility of language, instrument layout and design, and length. Language was designed to be accessible for students aged 8 to 18 in mainstream education. Efforts were made to minimise the number of items required in order to reduce the burden on school time. The computer-based assessment reduced the demand on schools in administering the assessment. Initial pilots in 2013 involved students from two UK schools, one primary and one secondary, involving students aged 9 to 10 and 13 to 15. Further trials in 2014 involved 16 UK secondary schools and five UK primary schools. Since its commercial launch in 2016, more than 300,000 students in 250 schools have used the assessment to date.

The Steer Tracking assessment is separated into two parts: the first evaluates the student's self-regulation in general, while the second focuses on their self-regulation within the context of school. These two parts will be respectively referred to as the General and School assessments hereafter. The General and School data are compared relative to each other for each student, rather than against a standardised norm, with the purpose of revealing the relative impact of the school context on the child's self-regulation. This impact may be positive or negative; scores may identify students who are struggling particularly within the context of school and, conversely, struggling outside the context of school. This provides valuable information for schools, who are able to quantify the effects of their environment on students' socialemotional self-regulation.

1.4.1. Assessment Design

Students were first presented with the General assessment. To begin, students followed instructions on a digital dashboard which prompted them to create an imagined space in their minds. Students listened through headphones to the following script being read slowly with pauses to allow time for the subject to visualise their imagined space:

Imagine yourself in a place that you know, or a place that you can imagine. You can choose anywhere you like. Take a look around. What can you see? What can you hear? What can you smell? Reach out your hand and touch something. What does it feel like?

Stop for a moment and look around. Choose a part that you would like to keep for yourself. From now on we are going to call this YOUR SPACE.

What can you put around the edge of YOUR SPACE to show it is yours? Perhaps a rope, a fence, a line, a ditch, a wall or anything that you can think of. What is happening outside your space? What is happening inside your space?

Having generated this imagined space, the subject is then prompted with imagined scenarios by the dashboard. These scenarios were designed to trigger relevant selfregulatory responses related to the four tasks of the conceptual model. The structure of the prompts and the response options are in the form of a question followed by a six-item Likert scale. For example,

Would a visitor looking at your space know that it belongs to you?

(Definitely not / No / Not really / Maybe / Yes / Definitely)

Four items of such structure were developed to assess each of the four tasks, giving 16 items in all:

- Items for **Trust of Self** explore the distinction and definition of the subject's imagined personal space from the space they imagine around it. For example, *Is your space different to what is outside your space?* and Something changes outside your space. Does your space change too?
- Items for **Trust of Others** explore the degree to which another person would be trusted in the subject's imagined space. For example, Someone in your space asks you to do something, will you do it? and You need something in your space; do you want other people to help you get it?
- Items for **Self-Disclosure** explore to the degree to which the subject keeps aspects or parts of their space private from those who might enter. For example, Someone comes into your space; will you let them see what you are thinking? and Imagine you can choose to keep part of your space private; how much would you keep private?
- Items for **Seeking Change** explore the degree to which the subject is interested in and open to their space changing. For example, *How often do you like things to change in your space?* and *Do you like trying things you haven't done before in your space?*

Having responded to the 16 General assessment items, students then listen to a second recording to prime them for the School assessment stage:

Now imagine that you are back in your space. Imagine that you can see those from your school in your space with you. What do you see those in your school doing? What do you see yourself doing in your space with your school? How are you feeling about your school in your space with you?

The subject was allowed to imagine whatever aspect or version of school they chose when primed by the visualisation recording. The environment of school was deliberately not prescribed more narrowly, for example, to a particular class or peer group. The aim of this was to obtain as subject-generated a response as possible. Students are then presented with the same 16 questions as in the General assessment, with item text modified to reference the context of school.

For example, in the first stage, one item reads: Would a visitor looking at your space know that it belongs to you? In the second stage, this item reads: Would people in your school know that this space belongs to you, just by looking at it?

1.4.2. Assessment Scoring

Students' 32 item responses for the two stages of Steer Tracking generate raw scores which are then computed to give a score from 0-15 for each of the four tasks, separately for the General and School assessment. Items are reversed in a random pattern across the assessment to reduce the effects of passive responding; the pattern differs slightly for the instrument used with 8-12 and 13-18 year students. In addition, algorithms check patterns of scores against likely manipulation or disengagement (for example, repeated scores across the assessment, unlikely sequences of scores or rapid speed). Where the algorithm detects such patterns, the software shows students a message inviting them to re-complete the assessment. Items are equally weighted. There are no fake items.

The degree to which a score deviates from the numerically median factor score of 7.5 indicates that the student self-regulates that task either higher (7.5-15) or lower (0-7.5). This deviation reflects the degree of bias a student is exhibiting in that task. The comparative difference in General *versus* School scores can be attributed to the impact of the inserted priming context, providing a measure of the impact the context of School on a student's self-regulation (Fig. 2).

Students, for example, who obtain a score of 4.5-11 will have answered most items with *maybe/sometimes*. Their responses indicate that how they manage that task would be contingent on the situation. According to the conceptual model, these students show an ability to flexibly self-regulate; they pay attention to the situation they are in and adapt or adjust their tasks according to the needs of that context.

In contrast, students who obtain a score of 0-3 or 12-15 will have answered the items with *definitely/definitely not*. Their responses indicate they would always tend to manage that task in the same way, regardless of the situation. These students, according to the conceptual model, show less ability to self-regulate – are less likely to adapt or adjust their tasks according to the needs of that context

Low bias scores of 0-3 and high bias scores of 12-15 were determined as cut-offs for flagging as 'polar' on the basis of statistical and practical considerations. Statistically, across pilot samples, these represented roughly the 85th percentile. Practically, teachers need to prioritise a manageable percentage of students, and feedback supports this proportion to flag. Students flagged as having polar biases in more than two factors were flagged as 'highest priority'. In addition, the tool ranks numerical discrepancy between School and Generalised scores; this enables teachers to locate the context of risk. For example, polar biases exhibited in School but not General scores would indicate that the context of school was a source of dysregulation. By contrast, polar biases in the General assessment but not in School scores would signify concerns relating to domestic or personal factors.

The teacher interface (Fig. 3) presents data in a simple row-by-row array, using numbers, colours and icons to indicate students of priority concern. Options to rank, sort and filter students optimise the identification process. Interactive student names allow teachers to open further

sub-screens to expand a particular student's data and obtain verbal explanations of associated risks. From these screens, teachers can complete an action planning process by which they select suggested school actions which may be put in place to better support that particular student.

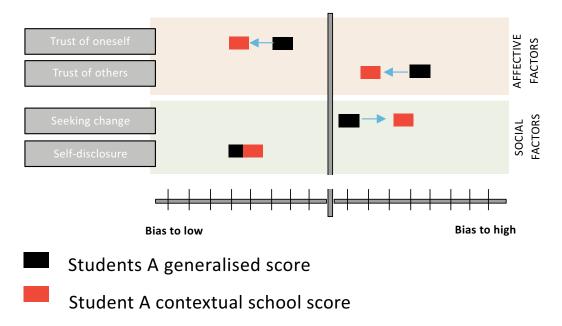


Fig. (2). Illustration of how a subject's factor scores may adjust from their generalised self-regulation to in-school self-regulation.

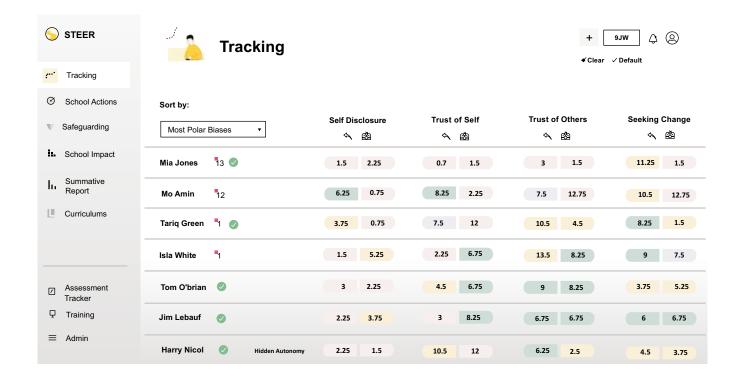


Fig. (3). Example illustration of the Steer Tracking teacher interface.

1.5. An Initial Validation of the Steer Tracking Model of Self-regulation

To support the validity and practical utility of the Steer Tracking model of social-emotional self-regulation, this paper presents analyses in two samples which evaluate the assessment's four factor structure. In addition, associations with three specific wellbeing outcomes were measured: bullying, self-harm and not coping with pressure. We selected these from a previous informal field review we had conducted with teachers about student wellbeing risks of greatest concern. These three risks were often described by teachers as being 'hard to detect', indicating that existing wellbeing instruments may face obstacles in helping teachers identify students vulnerable to these specific risks. In particular, teachers referred to adolescents masking their responses to direct questions about these risks in surveys. As such, the ability of the Steer Tracking instrument to detect these risks was considered a suitable context in which to evaluate its potential ultimate utility to schools as a wellbeing tool.

2. STUDY ONE: VALIDATION OF THE "STEER TRACKING" FOUR FACTOR STRUCTURE

2.1. Methods

2.1.1. Participants

Data were collected from 2,829 students across three primary and six secondary schools in England. Of these, five schools were fee-paying and four were state funded. Of the fee-paying schools, three were day schools and two were mixed day and boarding students. The sample included 991 girls and 1180 boys aged 8 to 12 years old, and 167 girls and 491 boys aged 13 to 18 years old. Students were not asked to disclose further demographic information (e.g., ethnicity or socioeconomic status).

2.1.2. Procedures

Data collection took place in school classrooms during 2013 and 2014, under the supervision of teachers. Students completed the Steer Tracking General and School assessments. Schools were approached to participate in the study directly by the authors. Schools were selected on their willingness to participant in research as part of a process to develop a new tool to

support student social-emotional development. Schools and students were not paid to participate, and Steer Tracking was provided free of charge. Schools received a study report providing wellbeing conclusions at a population level for their school and had the option to view assessment data at an individual student level.

Schools signed a data sharing agreement through which the school gave consent as a surrogate for minors (article 16 Declaration of Helsinki). The data were collected pre-GDPR. Schools used their own policies to determine how to communicate participation with parents. Students were given the choice to opt out of the assessments and if so, were provided with alternative activities by their teachers. Students understood that their responses would be visible at an individual student level to the school.

2.1.3. Measures

Students completed the computerized Steer Tracking School and General assessments, as described in section 1.4.

2.1.4. Data Analysis

Data were analysed using Xlstat to confirm invariance and descriptive statistics of score distributions by age and gender. Xlstat was also used to extract Promax Rotated Factor Loadings for the four latent factors.

2.2. Results

2.2.1. Age and Gender Descriptive Statistics and Norms

Descriptive statistics are presented in Table 1. First and second standard deviations for the two main age groups (ages 8 to 12 and ages 13 to 18) are provided for assessment scores. Distributions behave within normal parameters, with approximately 95% of scores falling within 2 standard deviations of the mean. Mean and median scores are also approximately equal. It is appropriate to use mean and first and second standard deviations as representations of spread to provide norms for age and gender. Distribution norms show variance by each age, gender and assessment type. This indicates that developmental, gender and ecological factors may contribute to a student's self-regulation of the four tasks.

Age	Gender	n	Mean	Median	Mode	SD
13-18	F	167	7.61	7.5	7.5	2.54
13-18	M	491	8.38	8.25	8.25	2.45
8-12	F	991	9.11	9	9.75	2.28
8-12	M	1180	9.24	9	9.75	2.62
Age	Gender	N	Mean	Median	Mode	SD
13-18	F	167	9.47	9	9	2.62
13-18	M	491	8.83	8.25	8.25	2.71
8-12	F	991	10.39	10.5	9	2.14
8-12	M	1180	9.94	9.75	9	2.37
Age	Gender	N	Mean	Median	Mode	SD

(Table 1) contd						
Age	Gender	n	Mean	Median	Mode	SD
13-18	F	167	6.51	6.75	6.75	2.31
13-18	M	491	7.31	7.5	7.5	2.52
8-12	F	991	5.96	6	7.5	2.55
8-12	M	1180	6.5	6.75	6.75	2.73
Age	Gender	N	Mean	Median	Mode	SD
13-18	F	167	7	6.75	7.5	2.34
13-18	M	491	7.64	7.5	7.5	2.66
8-12	F	991	7.46	7.5	5.25	2.45
8-12	M	1180	7.38	6.75	5.25	2.95

2.2.2. Principal Component Analysis, Age 8-12 Group

Within the Age 8-12 group, 46.8% of the variance was accounted for by four latent factors, each of which showed an eigenvalue of >2 (Table 2). The remaining 53% was accounted for by more than 16 latent factors (Fig. 4). Factor loadings for items across the four principle latent factors show relatively strong associations with the

conceptual constructs of the data model: Trust of Self, Trust of Others, Self-Disclosure and Seeking Change. Factor loadings for items of Trust of Others and Self-Disclosure were strongest overall, but also exhibited some cross-factor loading (Table 2). Overall factor divergence was moderate, indicating that some items could be refined to improve factor discrimination (Fig. 5).

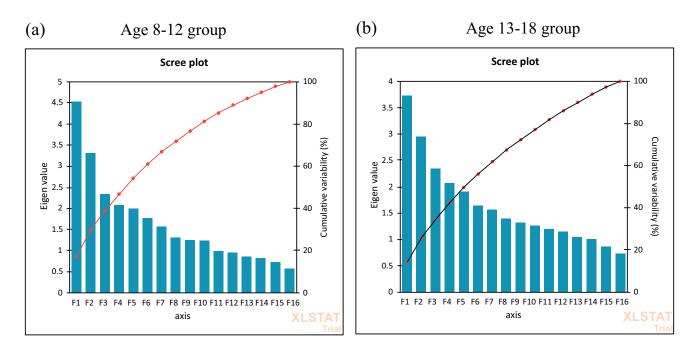


Fig. (4). Scree plots of percentage variance explained by principal components for (a) students aged 8-12 and (b) students aged 13-18.

Table 2. Principal component analysis of the four-factor steer tracking model, with students aged 8 to 12. items with negative loadings are reversed by design in the aged 8-12 instrument.

Item	Factor	F1	F2	F3	F4
1	Trust of Self	-0.411	-0.371	0.096	-0.369
2	Trust of Self	0.447	0.374	-0.353	-0.077
3	Trust of Self	-0.577	0.037	0.414	-0.358
4	Trust of Self	0.348	0.798	-0.397	0.900
5	Trust of Others	0.279	0.544	-0.458	-0.642
6	Trust of Others	-0.082	0.677	-0.581	-0.305

Item	Factor	F1	F2	F3	F4
7	Trust of Others	-0.283	0.834	0.243	-0.074
8	Trust of Others	-0.062	0.727	-0.156	-0.395
9	Self-Disclosure	0.256	-0.454	-0.577	-0.371
10	Self-Disclosure	-0.153	0.620	0.436	-0.083
11	Self-Disclosure	0.116	0.607	0.713	0.167
12	Self-Disclosure	0.212	-0.493	-0.178	0.022
13	Seeking Change	0.150	0.547	0.064	-0.452
14	Seeking Change	-0.261	-0.171	-0.660	0.096
15	Seeking Change	0.206	0.041	0.549	0.165
16	Seeking Change	0.908	-0.309	0.648	-0.452
	Eigenvalue	4.522	3.317	2.364	2.096
	Variability (%)	17.201	12.620	8.993	7.974
	Cumulative %	17.201	29.821	38.813	46.787

2.2.3. Principal Component Analysis, Age 13-18 Group

Within the Age 13-18 group, 42.4% of the variance was

accounted for by four latent factors, each of which showed an eigenvalue of >2 (Table 3). In other characteristics, factor loadings reflected similar patterns to the 8-12 age group (Table 3), with moderate factor divergence (Fig. 5).




Fig. (5). Intercorrelation between items (a) students aged 8-12 and (b) students aged 13-18.

Table 3. Principal component analysis of the four-factor steer tracking model, with students aged 13 to 18. Items with negative loadings are reversed by design in the aged 13-18 instrument.

Item	Factor	F1	F2	F3	F4
1	Trust of Self	-0.083	-0.331	0.200	-0.097
2	Trust of Self	-0.565	0.401	-0.247	-0.217
3	Trust of Self	-0.148	-0.071	0.462	0.694
4	Trust of Self	0.738	0.873	-0.159	-0.449
5	Trust of Others	-0.553	0.653	-0.479	0.099
6	Trust of Others	-0.367	0.673	-0.181	-0.019
7	Trust of Others	0.342	0.533	0.331	-0.526
8	Trust of Others	-0.159	0.723	-0.152	0.347

(Table 3) contd					
Item	Factor	F1	F2	F3	F4
9	Self-Disclosure	-0.270	-0.292	-0.519	-0.017
10	Self-Disclosure	-0.023	0.505	0.450	0.368
11	Self-Disclosure	0.025	0.418	0.907	0.316
12	Self-Disclosure	-0.171	-0.361	-0.101	-0.428
13	Seeking Change	-0.383	0.539	0.052	-0.175
14	Seeking Change	0.256	-0.071	-0.632	0.456
15	Seeking Change	0.091	-0.055	0.412	-0.211
16	Seeking Change	-0.734	-0.238	0.588	-0.469
	Eigenvalue	3.725	2.955	2.338	2.068
	Variability (%)	14.269	11.320	8.958	7.921
	Cumulative %	14.269	25.590	34.548	42.469

3. STUDY TWO: ASSOCIATIONS BETWEEN "STEER TRACKING" AND WELLBEING OUTCOMES

3.1. Methods

3.1.1. Participants

Data were collected from 2518 students aged 12 to 18 years old across 16 secondary schools in England. Of these, fourteen were fee-paying schools and two were state-funded. Of the fee-paying schools, six were day schools, and eight were mixed day and boarding students. The sample included 48% girls and 52% boys. Students were not asked to disclose further demographic information (e.g., ethnicity or socioeconomic status).

3.1.2. Procedures

Data collection took place in school classrooms between November and December 2014, under the supervision of teachers. Schools were invited to participate in the study directly by the authors. Schools were selected on the basis of an existing interest in research, as indicated by participation in previous studies. The range of types of school (fee-paying, day and boarding) reflected a market mix in the UK. Schools and students were not paid to participate, and Steer Tracking was provided free of charge. Schools were offered a study report and were invited to attend a webinar explaining over-arching wellbeing conclusions at the school level. Schools chose to participate based on their understanding of the potential advances the assessment might make in supporting students' social-emotional development.

Schools signed a data sharing agreement through which the school gave consent as a surrogate for minors (article 16 Declaration of Helsinki). The data was collected pre-GDPR. Schools used their own policies to determine how to communicate participation with parents. Students were given the choice to opt out of the assessments and if so, were provided with alternative activities by their teachers.

Students completed the Steer Tracking General and School assessments. Students were informed that their Steer Tracking assessments may be seen by their teachers as well as researchers. Students were then asked to respond to three questions about their wellbeing. Students understood that their responses to these questions would be strictly anonymous and would not be seen by their

school. Students understood that they would not have the opportunity to view their personal assessment results.

3.1.3. Measures

In addition to the Steer Tracking General and School assessments described in section 1.4, students responded to three questions about their wellbeing which were written by the researchers for the purpose of this study.

- Bullying: Have you been bullied in the past year? (Never / No / Sometimes / Yes / Often)
- Self-harm: Have you self-harmed or thought about self-harming in the past year? (Never / No / Sometimes / Yes / Often)
- School Pressure: How able are you to manage the pressure of work at school? (Well / Quite well / Ok / Not very well / Not well)

3.1.4. Data Analysis

Theoretically, we did not expect any single factor to be associated with pressure/ bullying/ self-harm. Real-world use of the tool suggested that patterns across the factors would be more likely to show specific associations to these risks.

A Support Vector Machine (SVM) model was therefore used as a method of testing the fit of many models of the combined four factors to students experiencing bullying, thinking about or engaging in self-harm, or struggling with school pressure. SVM is a supervised machine learning model that analyses data using learning algorithms to solve classification and regression tasks.

To begin, binary variables were generated based on responses to the three wellbeing questions:

- Bullying: 0 = Never, No, Sometimes 1 = Yes, Often
- \bullet Self-harm: 0 = Never, No 1 = Sometimes, Yes, Often
- School Pressure: 0 = Well, Quite well 1 = Ok, Not very well, Not well

The model was first trained on the dataset with a Radial Basis Function (RBF) kernel to account for non-linear data (i.e. both high and low Steer Tracking scores are expected to be associated with bullying, self-harm, and school pressure). The parameters of the model were determined using 10-fold cross-validation. The SVM model was then applied to the non-training data.

The model was cross-validated to test for the probability of accurately classifying students who belong to either category for each wellbeing variable (e.g., bullying/no bullying) based on STEER Tracking factor scores; consistency between the two measures indicates a low chance of false readings.

3.2. Results

3.2.1. Bullying

The model achieved an 80% accuracy (83/78% both classes) in identifying students who had experienced bullying in the past year. Experiencing bullying was associated with a significantly higher level of poor self-regulation and specifically with low Self-Disclosure. Students who had a bias towards low Self-Disclosure, as well as a high degree of dysregulated bias (a high deviation from the mean across their item scores), were more likely to report bullying.

3.2.2. Self-Harm

The model achieved an 80% (82/78% both classes) accuracy in identifying children who endorsed self-harm thoughts or behaviours. Self-harm was associated significantly with overall poor self-regulation as well as with low Self-Disclosure and high Seeking Change. Students who show a combination of these factors (high Seeking Change, low Self-Disclosure and high dysregulation) were the most likely to report self-harm.

3.2.3. School Pressure

The model achieved an 83% (88/77% both classes) accuracy in identifying children who were not coping well with pressure at school. Struggling to cope with pressure was statistically associated with overall poor self-regulation as well as, specifically, with Self-Disclosure and Seeking Change. Students who displayed a bias toward low Self-Disclosure or low Seeking Change, or a high degree of dysregulated bias (a high deviation from the mean across their item scores) reported that they managed less well with the pressure experienced at school.

3.2.4. Cross Validation

Cross-validation checks compared the accuracy of both exhibited and non-exhibited conditions (e.g., bullying/no bullying). Across the three wellbeing variables, the difference between conditions was small (bullying 83/78, self-harm 82/78), though slightly higher for school pressure (88/77) with both positive and negative predictions showing high accuracy, thus largely eliminating the explanation of false positive/negative readings. Thus, the assessment exhibited power 8 times greater than statistical chance of correctly identifying students who are experiencing bullying, self-harm, or struggling to cope with school pressure.

4. DISCUSSION

We constructed Steer Tracking as a novel means of measuring self-regulation in student populations. This involved a novel four factor bi-polar conceptual model constructed on the basis of a literature review of necessary self-regulatory tasks: Trust of Self, Trust of Others, Self-Disclosure, and Seeking Change. Healthy self-regulation was conceptualised as the task of "steering" each factor appropriately to the situation at hand (i.e., responding flexibly depending on the context), whilst risk was conceptualised as displaying a fixed bias or rigid response pattern (i.e., responding the same way regardless of context). We developed a novel assessment method, utilising the imagination as a means of priming relevant self-regulatory tasks. In this way, two comparative sets of self-regulatory data were obtained for each subject: General and School context-specific data.

Analyses across two studies provide the first steps in demonstrating the psychometric validity of the Steer Tracking assessment. Principal Component Analyses support the proposed four factor conceptual model across samples of children (ages 8-12) and adolescents (ages 13-18) in UK primary and secondary schools. A Support Vector Machine model indicates the assessment is accurate in identifying at-risk students, as shown by the associations between factor scores and three wellbeing indicators: experiencing bullying, thinking about or engaging in self-harm, and struggling to cope with pressures at school. Thus, results support the practical utility of the Steer Tracking assessment as a mental health tool for schools.

4.1. Implications

The Steer Tracking assessment meets a pressing need for evidence-based, accessible tools to help schools identify and provide support to students who are struggling earlier, before formal mental health conditions persist, particularly in the wake of the COVID-19 pandemic. Research demonstrates that the pandemic has negatively impacted self-regulation and contributed to the emergence of anxiety and depression in young people [83]. National evidence confirms that adolescent mental health risks have increased during the pandemic; in 2017, one in nine children was identified as having a probable mental health condition, with estimates rising to one in six by 2021 [84]. One consequence of this increased mental health burden has been increased pressure on the UK Child and Adolescent Mental Health Services (CAMHS)

A UK government 2017 Green Paper recommends early identification and intervention for mental health risks in schools to reduce the cases that reach a clinical level [86]. Funding was subsequently allocated to train and appoint a mental health lead in every school by 2025. Whilst a positive step forward, with 18% of 7 to 16 year olds having a probable mental health disorder, a single mental health lead in secondary schools would be unable to provide individualised support. Steer Tracking has the potential to support the early identification and intervention of young people's emerging mental health risks. Providing data in a format that a general class teacher can understand can increase the population of

teachers 'with eyes to see beyond the mask' of students who are struggling to steer the social-emotional road. Additionally, by providing practical guidance to teachers about activities and messages that can be effective in directing a student back onto the social-emotional road, Steer Tracking can broaden the intervention capacity of a school.

4.2. Limitations

This paper presents an initial evaluation of the Steer Tracking assessment model and its cross-sectional associations with relevant well-being outcomes. However, further validation of the assessment's psychometric properties, including convergent validity, temporal stability, factor divergence and cross-factor loading, is warranted. The percentage variance accounted for by the four principal factors was relatively low. Further investigation is needed to evaluate the assessment's measurement invariance across age, gender, and other demographic characteristics, which are associated with differences in self-regulation [87, 88].

4.3. Future Directions

Evaluation of the assessment's properties across different student populations would support its application across cultures and geographies. Longitudinal research is needed to demonstrate the assessment's predictive utility for identifying at-risk students and tracking socioemotional development over time. One application of this longitudinal research would be to evaluate the impact of interventions which support the development of self-regulation [89]. Future studies may also investigate the developmental relationships between the distinct components of self-regulation [90] and potential reciprocal relationships between self-regulation and psychosocial outcomes [91].

CONCLUSION

This paper presents the conceptual development and initial validation of a new instrument, Steer Tracking, to assess social-emotional self-regulation in students aged 8 to 18. Whilst it is widely known that the ability to selfunderpins academic progress, competencies and mental health, few tools exist to assess its development across whole-school populations of students. The benefits of such a tool are threefold: for educators, to anticipate student mental health risks earlier, enabling targeted support/referral; for school managers, to obtain data on the impact of their school culture on student social-emotional development; and for students, to empower greater social-emotional selfawareness through personalised data.

LIST OF ABBREVIATIONS

ERQ = Emotional Regulation Questionnaire

CERQ = Cognitive Emotion Regulation Questionnaire

DERS = Difficulties in Emotion Regulation Scale

CEMS = Children's Emotion Management Scale

RBF = Radial Basis Function

ETHICAL STATEMENT

STEER Education is an independent company and, therefore could not access formal ethical review and approval from an Independent Review Board or Research Ethics Committee. However, all research was carried out in accordance with ethics standards and data protection principles.

Schools signed a data sharing agreement through which the school gave consent as a surrogate for minors (article 16 Declaration of Helsinki). The data was collected pre-GDPR. Schools used their own policies to determine how to communicate participation with parents.

CONSENT FOR PUBLICATION

Schools and students voluntarily participated in the present studies and provided informed consent for their data to be used for research purposes, including publication.

STANDARDS OF REPORTING

COREQ guidelines were followed.

AVAILABILITY OF DATA AND MATERIALS

The datasets generated and analysed during the current study are not publicly available due to stipulations in the consent process that data will not be shared outside of STEER Education.

For any enquiries regarding the STEER Tracking assessment, please contact the corresponding author [S.W].

FUNDING

This research was fully funded by STEER Education, a private limited company co-founded by authors Simon Walker and Jo Walker.

CONFLICT OF INTEREST

The authors declare no conflict of interest, financial or otherwise.

ACKNOWLEDGEMENTS

Declared none.

REFERENCES

- [1] McClelland MM, Geldhof GJ, Cameron CE, Wanless SB. Development and self-regulation. In: Lerner RM, Ed. Handbook of Child Psychology and Developmental Science. (7th ed.). Wiley 2015; pp. 1-43.
 - http://dx.doi.org/10.1002/9781118963418.childpsy114
- [2] McClelland M, Geldhof J, Morrison F, et al. Self-regulation. In: Halfon N, Forrest CB, Lerner RM, Faustman EM, Eds. Handbook of Life Course Health Development. Cham, Switzerland: Springer 2018; pp. 275-98. http://dx.doi.org/10.1007/978-3-319-47143-3 12
- [3] Robson DA, Allen MS, Howard SJ. Self-regulation in childhood as a predictor of future outcomes: A meta-analytic review. Psychol Bull 2020; 146(4): 324-54.
 - http://dx.doi.org/10.1037/bul0000227 PMID: 31904248
- [4] Blair C, Raver CC. School readiness and self-regulation: A

- developmental psychobiological approach. Annu Rev Psychol 2015; 66(1): 711-31.
- $\frac{\text{http://dx.doi.org/10.1146/annurev-psych-010814-015221}}{25148852} \quad \text{PMID:} \\$
- [5] Gross JJ, John OP. Individual differences in two emotion regulation processes: Implications for affect, relationships, and well-being. J Pers Soc Psychol 2003; 85(2): 348-62. http://dx.doi.org/10.1037/0022-3514.85.2.348 PMID: 12916575
- [6] Garnefski N, Kraaij V, Spinhoven P. Negative life events, cognitive emotion regulation and emotional problems. Pers Individ Dif 2001; 30(8): 1311-27. http://dx.doi.org/10.1016/S0191-8869(00)00113-6
- [7] Gratz KL, Roemer L. Multidimensional assessment of emotion regulation and dysregulation: Development, factor structure, and initial validation of the difficulties in emotion regulation scale. J Psychopathol Behav Assess 2004; 26(1): 41-54. http://dx.doi.org/10.1023/B;JOBA.0000007455.08539.94
- [8] Ogbaselase FA, Scelsa VL, Stoppelbein L, et al. Psychometric properties of the children's emotion management scales within a psychiatric sample. Psychol Assess 2022; 34(7): 620-30. http://dx.doi.org/10.1037/pas0001131 PMID: 35357874
- McClelland MM, Cameron CE. Self-regulation in early childhood: Improving conceptual clarity and developing ecologically valid measures. Child Dev Perspect 2012; 6(2): 136-42. http://dx.doi.org/10.1111/j.1750-8606.2011.00191.x
- [10] Walker J. A psychological understanding of over self-regulation. STEER Education 2015. Available from: :https://steer.education/scientific-research/as-tracking-a-psychological-understanding-of-over-self-regulation/ [cited on 21 September 2023].
- [11] Walker J. A psychological and developmental understanding of the as tracking factor trust of self. STEER Education 2015. Available from: :https://steer.education/scientific-research/as-tracking-a-psycholo gical-and-developmental-understanding-of-trust-of-self/ [cited on 21 September 2023].
- [12] Walker JAS. AS tracking: A psychological and developmental understanding of trust of others. STEER Education 2015. Available from: :https://steer.education/scientific-research/as-tracking-a-psychological-and-developmental-understanding-of-trust-of-others/ [cited on 21 September 2023].
- [13] Walker JAS. AS tracking: A psychological and developmental understanding of self-disclosure. STEER Education 2015. Available from: :https://steer.education/scientific-research/as-tracking-a-psychological-and-developmental-understanding-of-self-disclosure/ [cited on 21 September 2023].
- [14] Walker JAS. AS tracking: A psychological and developmental understanding of seeking change. STEER Education 2015. Available from: :https://steer.education/scientific-research/as-tracking-a-psychological-and-developmental-understanding-of-seeking-change/ [cited on 21 September 2023].
- [15] van Golde C. Self-disclosure. In: Zeigler-Hill V, Shackelford T, Eds. Encyclopedia of Personality and Individual Differences. Cham: Springer 2017; pp. 1-3. http://dx.doi.org/10.1007/978-3-319-28099-8 1502-1
- [16] Ignatius E, Kokkonen M. Factors contributing to verbal selfdisclosure. Nordic Psychol 2007; 59(4): 362-91. http://dx.doi.org/10.1027/1901-2276.59.4.362
- [17] Jourard SM. Self-disclosure: An experimental analysis of the transparent self. New York: Wiley 1971.
- [18] Bowlby J. Attachment and loss. (2nd ed.). Harmondsworth: Penguin 1981; Vol. 1.
- [19] Vijayakumar N, Pfeifer JH. Self-disclosure during adolescence: Exploring the means, targets, and types of personal exchanges. Curr Opin Psychol 2020; 31: 135-40. http://dx.doi.org/10.1016/j.copsyc.2019.08.005 PMID: 31614251
- [20] Tamir DI, Mitchell JP. Disclosing information about the self is

- intrinsically rewarding. Proc Natl Acad Sci USA 2012; 109(21): 8038-43.
- http://dx.doi.org/10.1073/pnas.1202129109 PMID: 22566617
- [21] Sloan DM. Self-disclosure and psychological well-being. In: Maddux JE, Tangney JP, Eds. Social Psychological Foundations of Clinical Psychology. New York: The Guilford Press 2010; pp. 212-25.
- [22] Towner E, Grint J, Levy T, Blakemore SJ, Tomova L. Revealing the self in a digital world: A systematic review of adolescent online and offline self-disclosure. Curr Opin Psychol 2022; 45: 101309. http://dx.doi.org/10.1016/j.copsyc.2022.101309 PMID: 35325809
- [23] Baum SM, Critcher CR. The costs of not disclosing. Curr Opin Psychol 2020; 31: 72-5. http://dx.doi.org/10.1016/j.copsyc.2019.08.012 PMID: 31522109
- [24] Tokić A, Pećnik N. Parental behaviors related to adolescents' self-disclosure: Adolescents' views. J Soc Pers Relat 2011; 28(2): 201-22. http://dx.doi.org/10.1177/0265407510382320
- [25] Altman I, Taylor DA. Social penetration: The development of interpersonal relationships. New York: Holt, Rinehart & Winston 1973
- [26] Luo M, Hancock JT. Self-disclosure and social media: Motivations, mechanisms and psychological well-being. Curr Opin Psychol 2020; 31: 110-5. http://dx.doi.org/10.1016/j.copsyc.2019.08.019 PMID: 31563107
- [27] Rimé B, Bouchat P, Paquot L, Giglio L. Intrapersonal, interpersonal, and social outcomes of the social sharing of emotion. Curr Opin Psychol 2020; 31: 127-34. http://dx.doi.org/10.1016/j.copsyc.2019.08.024 PMID: 31590107
- [28] Ames-Sikora AM, Donohue MR, Tully EC. Nonlinear associations between co-rumination and both social support and depression symptoms. J Psychol 2017; 151(6): 597-612. http://dx.doi.org/10.1080/00223980.2017.1372345 PMID: 28985150
- [29] Lyyra N, Junttila N, Gustafsson J, Lahti H, Paakkari L. Adolescents' online communication and well-being: Findings from the 2018 health behavior in school-aged children (HBSC) study. Front Psychiatry 2022; 13: 976404. http://dx.doi.org/10.3389/fpsyt.2022.976404 PMID: 36276330
- [30] Weinstein EC, Selman RL. Digital stress: Adolescents' personal accounts. New Media Soc 2016; 18(3): 391-409. http://dx.doi.org/10.1177/1461444814543989
- [31] Rogers CR. A theory of therapy, personality, and interpersonal relationships: As developed in the client-centered framework. In: Koch S, Ed. Psychology: A Study of a Science: Formulations of the Person and the Social Context. New York: McGraw Hill 1959; Vol. 3: pp.: 184-256.
- [32] Leary MR, Tambor ES, Terdal SK, Downs DL. Self-esteem as an interpersonal monitor: The sociometer hypothesis. J Pers Soc Psychol 1995; 68(3): 518-30. http://dx.doi.org/10.1037/0022-3514.68.3.518
- [33] Harris MA, Orth U. The link between self-esteem and social relationships: A meta-analysis of longitudinal studies. J Pers Soc Psychol 2020; 119(6): 1459-77. http://dx.doi.org/10.1037/pspp0000265 PMID: 31556680
- [34] Orth U, Robins RW. Is high self-esteem beneficial? Revisiting a classic question. Am Psychol 2022; 77(1): 5-17. http://dx.doi.org/10.1037/amp0000922 PMID: 35357851
- [35] Colvin CR, Block J, Funder DC. Overly positive self-evaluations and personality: Negative implications for mental health. J Pers Soc Psychol 1995; 68(6): 1152-62. http://dx.doi.org/10.1037/0022-3514.68.6.1152 PMID: 7608859
- [36] Leary MR, Bednarski R, Hammon D, Duncan T. Blowhards, snobs, and narcissists: Interpersonal reactions to excessive egotism. In: Kowalski RM, Ed. Aversive Interpersonal Behaviors The Springer Series in Social/Clinical Psychology. Boston, MA: Springer 1997; pp. 111-31. http://dx.doi.org/10.1007/978-1-4757-9354-3 6
- [37] Jezior KL, McKenzie ME, Lee SS. Narcissism and callousunemotional traits prospectively predict child conduct problems. J

- Clin Child Adolesc Psychol 2016; 45(5): 579-90. http://dx.doi.org/10.1080/15374416.2014.982280 PMID: 25651338
- [38] Bevilacqua L, Hale D, Barker ED, Viner R. Conduct problems trajectories and psychosocial outcomes: A systematic review and meta-analysis. Eur Child Adolesc Psychiatry 2018; 27(10): 1239-60.
 - http://dx.doi.org/10.1007/s00787-017-1053-4 PMID: 28983792
- [39] Zhou J, Li X, Tian L, Huebner ES. Longitudinal association between low self-esteem and depression in early adolescents: The role of rejection sensitivity and loneliness. Psychol Psychother 2020; 93(1): 54-71. http://dx.doi.org/10.1111/papt.12207 PMID: 30488549
- [40] Wood JV, Heimpel SA, Manwell LA, Whittington EJ. This mood is familiar and I don't deserve to feel better anyway: Mechanisms underlying self-esteem differences in motivation to repair sad moods. J Pers Soc Psychol 2009; 96(2): 363-80. http://dx.doi.org/10.1037/a0012881 PMID: 19159137
- [41] Baumeister RF, Bratslavsky E, Muraven M, Tice DM. Ego depletion: Is the active self a limited resource? J Pers Soc Psychol 1998; 74(5): 1252-65. http://dx.doi.org/10.1037/0022-3514.74.5.1252 PMID: 9599441
- [42] Sijtsma H, Lee NC, Braams BR, et al. The development of adolescent trust behavior. J Exp Child Psychol 2023; 231: 105653. http://dx.doi.org/10.1016/j.jecp.2023.105653 PMID: 36848696
- [43] Dong Y, Wang H, Luan F, Li Z, Cheng L. How children feel matters: Teacher-student relationship as an indirect role between interpersonal trust and social adjustment. Front Psychol 2021; 11: 581235.
- http://dx.doi.org/10.3389/fpsyg.2020.581235 PMID: 33536963
 [44] Betts LR, Rotenberg KJ, Trueman M. Young children's interpersonal trust consistency as a predictor of future school adjustment. J Appl Dev Psychol 2013; 34(6): 310-8. http://dx.doi.org/10.1016/j.appdev.2013.09.003
- [45] Delgado E, Serna C, Martínez I, Cruise E. Parental attachment and peer relationships in adolescence: A systematic review. Int J Environ Res Public Health 2022; 19(3): 1064. http://dx.doi.org/10.3390/ijerph19031064 PMID: 35162088
- [46] Jones JD, Fraley RC, Ehrlich KB, et al. Stability of attachment style in adolescence: An empirical test of alternative developmental processes. Child Dev 2018; 89(3): 871-80. http://dx.doi.org/10.1111/cdev.12775 PMID: 28301042
- [47] McConnell M, Moss E. Attachment across the life span: Factors that contribute to stability and change. Aust J Educ Dev Psychol 2011; 11: 60-70.
- [48] Sroufe LA. Attachment and development: A prospective, longitudinal study from birth to adulthood. Attach Hum Dev 2005; 7(4): 349-67. http://dx.doi.org/10.1080/14616730500365928 PMID: 16332580
- [49] Morris AS, Silk JS, Steinberg L, Myers SS, Robinson LR. The role of the family context in the development of emotion regulation. Soc Dev 2007; 16(2): 361-88. http://dx.doi.org/10.1111/j.1467-9507.2007.00389.x
 PMID: 10756175
- [50] Eisenberg N, Spinrad TL, Eggum ND. Emotion-related self-regulation and its relation to children's maladjustment. Annu Rev Clin Psychol 2010; 6(1): 495-525. http://dx.doi.org/10.1146/annurev.clinpsy.121208.131208 PMID: 20192797
- [51] Trentacosta CJ, Shaw DS. Emotional self-regulation, peer rejection, and antisocial behavior: Developmental associations from early childhood to early adolescence. J Appl Dev Psychol 2009; 30(3): 356-65. http://dx.doi.org/10.1016/j.appdev.2008.12.016 PMID: 20161105
- [52] Liu Z, Riggio RE, Day DV, Zheng C, Dai S, Bian Y. Leader development begins at home: Overparenting harms adolescent leader emergence. J Appl Psychol 2019; 104(10): 1226-42. http://dx.doi.org/10.1037/apl0000402 PMID: 30932504
- [53] Zhang Q, Ji W. Overparenting and offspring depression, anxiety, and internalizing symptoms: A meta-analysis. Dev Psychopathol

- 2023; 1-16. http://dx.doi.org/10.1017/S095457942300055X PMID: 37249053
- [54] Sroufe LA. Psychopathology as an outcome of development. Dev Psychopathol 1997; 9(2): 251-68. http://dx.doi.org/10.1017/S0954579497002046 PMID: 9201444
- [55] Rotenberg KJ. The relation between interpersonal trust and adjustment: Is trust always good? In: Sasaki M, Ed. Trust in Contemporary Society. Leiden, Netherlands: Brill 2019; pp. 161-73. http://dx.doi.org/10.1163/9789004390430 010
- [56] Rotenberg KJ, Qualter P, Holt NL, Harris RA, Henzi P, Barrett L. When trust fails: The relation between children's trust beliefs in peers and their peer interactions in a natural setting. J Abnorm Child Psychol 2014; 42(6): 967-80. http://dx.doi.org/10.1007/s10802-013-9835-8 PMID: 24469229
- [57] Rotenberg KJ, Teunisse AK, Case TI, Fitness J, Sweller N. How much should we trust others? The relationship between trust beliefs in others and psychosocial adjustment. J Soc Clin Psychol 2023; 42(1): 85-102. http://dx.doi.org/10.1521/jscp.2023.42.1.85
- [58] Rothbart MK, Bates JE. Temperament. In: Damon W, Lerner RM, Eds. Social, emotional, and personality development. Handbook of child psychologyHoboken, NJ: Wiley 2006; pp. 99-166.
- [59] Ainsworth MS. Infant-mother attachment. Am Psychol 1979; 34(10): 932-7. http://dx.doi.org/10.1037/0003-066X.34.10.932 PMID: 517843
- [60] Fenwick-Smith A, Dahlberg EE, Thompson SC. Systematic review of resilience-enhancing, universal, primary school-based mental health promotion programs. BMC Psychol 2018; 6(1): 30. http://dx.doi.org/10.1186/s40359-018-0242-3 PMID: 29976252
- [61] Zuckerman M. Sensation seeking. In: Leary MR, Hoyle RH, Eds. Handbook of individual differences in social behavior. New York: The Guilford Press 2009; pp. 455-65.
- [62] Steinberg L, Icenogle G, Shulman EP, et al. Around the world, adolescence is a time of heightened sensation seeking and immature self-regulation. Dev Sci 2018; 21(2): e12532. http://dx.doi.org/10.1111/desc.12532 PMID: 28150391
- [63] Duckworth AL, Peterson C, Matthews MD, Kelly DR. Grit: Perseverance and passion for long-term goals. J Pers Soc Psychol 2007; 92(6): 1087-101. http://dx.doi.org/10.1037/0022-3514.92.6.1087 PMID: 17547490
- [64] Deng X, Zhang L. Neural underpinnings of the relationships between sensation seeking and emotion regulation in adolescents. Int J Psychol 2020; 55(5): 851-60. http://dx.doi.org/10.1002/ijop.12649 PMID: 31879953
- [65] Nikooyeh E, Zarani F, Fathabadi J. The mediating role of social skills and sensation seeking in the relationship between trait emotional intelligence and school adjustment in adolescents. J Adolesc 2017; 59(1): 45-50. http://dx.doi.org/10.1016/j.adolescence.2017.05.012 PMID: 28554077
- [66] Wulfert E, Block JA, Santa Ana E, Rodriguez ML, Colsman M. Delay of gratification: Impulsive choices and problem behaviors in early and late adolescence. J Pers 2002; 70(4): 533-52. http://dx.doi.org/10.1111/1467-6494.05013 PMID: 12095190
- [67] Peake PK. Delay of gratification: Explorations of how and why children wait and its linkages to outcomes over the life course. In: Stevens JR, Ed. Impulsivity: How time and risk influence decision making. Cham, Switzerland: Springer International Publishing 2017; pp. 7-60. http://dx.doi.org/10.1007/978-3-319-51721-6
- [68] Safa A, Valiee S, Fazel Darbandi A, Aghajani M. Risky behaviors and sensation-seeking in adolescence: A descriptive correlational study. Compr Child Adolesc Nurs 2020; 43(4): 260-73. http://dx.doi.org/10.1080/24694193.2019.1628115 PMID: 31233367
- [69] Siraj R, Najam B, Ghazal S. Sensation seeking, peer influence, and risk-taking behavior in adolescents. Educ Res Int 2021; 2021: 1-8. http://dx.doi.org/10.1155/2021/8403024
- [70] Hassan R, Schmidt LA. Shyness, inhibitory control, and social

- support seeking in preschoolers: Role of familiar and unfamiliar contexts. Emotion 2023; 23(5): 1373-84. http://dx.doi.org/10.1037/emo0001166 PMID: 36107653
- [71] Muris P, van Brakel AML, Arntz A, Schouten E. Behavioral inhibition as a risk factor for the development of childhood anxiety disorders: A longitudinal study. J Child Fam Stud 2011; 20(2): 157-70. http://dx.doi.org/10.1007/s10826-010-9365-8 PMID: 21475710
- [72] Poole KL, Cunningham CE, Schmidt LA. Trajectories of observed shyness and psychosocial adjustment in children. Child Psychiatry Hum Dev 2020; 51(4): 636-47. http://dx.doi.org/10.1007/s10578-020-00962-1 PMID: 32020501
- [73] Brozina K, Abela JRZ. Behavioural inhibition, anxious symptoms, and depressive symptoms: A short-term prospective examination of a diathesis-stress model. Behav Res Ther 2006; 44(9): 1337-46. http://dx.doi.org/10.1016/j.brat.2005.09.010 PMID: 16337606
- [74] Roelofs J, Rood L, Meesters C, et al. The influence of rumination and distraction on depressed and anxious mood: A prospective examination of the response styles theory in children and adolescents. Eur Child Adolesc Psychiatry 2009; 18(10): 635-42. http://dx.doi.org/10.1007/s00787-009-0026-7 PMID: 19415414
- [75] Decety J, Grèzes J. The power of simulation: Imagining one's own and other's behavior. Brain Res 2006; 1079(1): 4-14. http://dx.doi.org/10.1016/j.brainres.2005.12.115 PMID: 16460715
- [76] Decety J, Sommerville JA. Shared representations between self and other: A social cognitive neuroscience view. Trends Cogn Sci 2003; 7(12): 527-33. http://dx.doi.org/10.1016/j.tics.2003.10.004 PMID: 14643368
- [77] Walker SP. Thinking, straight or true? STEER Education 2016. Available from: https://steer.education/scientific-research/thinking-straight-or-true/[cited on 21 September 2023].
- [78] Schacter DL. Adaptive constructive processes and the future of memory. Am Psychol 2012; 67(8): 603-13. http://dx.doi.org/10.1037/a0029869 PMID: 23163437
- [79] Schacter DL, Addis DR, Buckner RL. Remembering the past to imagine the future: the prospective brain. Nat Rev Neurosci 2007; 8(9): 657-61. http://dx.doi.org/10.1038/nrn2213 PMID: 17700624
- [80] Miyake A, Friedman NP, Emerson MJ, Witzki AH, Howerter A, Wager TD. The unity and diversity of executive functions and their contributions to complex "Frontal Lobe" tasks: A latent variable analysis. Cognit Psychol 2000; 41(1): 49-100. http://dx.doi.org/10.1006/cogp.1999.0734 PMID: 10945922
- [81] Buckner RL. The role of the hippocampus in prediction and imagination. Annu Rev Psychol 2010; 61(1): 27-48, C1-C8. http://dx.doi.org/10.1146/annurev.psych.60.110707.163508 PMID: 19958178

- [82] Schacter DL, Addis DR, Hassabis D, Martin VC, Spreng RN, Szpunar KK. The future of memory: Remembering, imagining, and the brain. Neuron 2012; 76(4): 677-94. http://dx.doi.org/10.1016/j.neuron.2012.11.001 PMID: 23177955
- [83] Vaghi MM, Hagen MP, Jones HM, Mumford JA, Bissett PG, Poldrack RA. Relating psychiatric symptoms and self-regulation during the COVID-19 crisis. Transl Psychiatry 2022; 12(1): 271. http://dx.doi.org/10.1038/s41398-022-02030-9 PMID: 35820995
- [84] Newlove-Delgado T, Williams T, Robertson K, McManus S, Sadler K, Vizard T, et al. Mental health of children and young people in England. NHS Digital 2021. Available from: https://digital.nhs.uk/data-and-information/publications/statistical/mental-health-of-children-and-young-people-in-england/2021-follow-up-to-the-2017-survey [cited on 21 September 2023].
- [85] Tidman Z. Vulnerable children wait almost three years to access mental health care while others seen in just a week. The Independent 2022. Available from: https://www.independent.co.uk/news/health/child-mental-health-w aiting-times-b1972830.html [cited on 21 September 2023].
- [86] Department of health, department of education. transforming children and young people's mental health provision: A green paper (cm 9523). Parliament 2017. Available from: https://assets.publishing.service.gov.uk/government/uploads/syste m/uploads/attachment_data/file/664855/Transforming_children_an d_young_people_s_mental_health_provision.pdf [cited on 21 September 2023].
- [87] Hetherington E, McDonald S, Racine N, Tough S. Longitudinal predictors of self-regulation at school entry: findings from the all our families cohort. Children 2020; 7(10): 186. http://dx.doi.org/10.3390/children7100186 PMID: 33081229
- [88] Piotrowski JT, Lapierre MA, Linebarger DL. Investigating correlates of self-regulation in early childhood with a representative sample of english-speaking american families. J Child Fam Stud 2013; 22(3): 423-36. http://dx.doi.org/10.1007/s10826-012-9595-z PMID: 23525149
- [89] Pandey A, Hale D, Das S, Goddings AL, Blakemore SJ, Viner RM. Effectiveness of universal self-regulation-based interventions in children and adolescents. JAMA Pediatr 2018; 172(6): 566-75. http://dx.doi.org/10.1001/jamapediatrics.2018.0232 PMID: 29710097
- [90] Memmott-Elison MK, Moilanen KL. Longitudinal intra-individual and inter-individual relations between cognitive and emotional self-regulation across adolescence. J Youth Adolesc 2021; 50(10): 1970-81. http://dx.doi.org/10.1007/s10964-021-01488-y PMID: 34414547
- [91] Atherton OE. Typical and atypical self-regulation in adolescence: the importance of studying change over time. Soc Personal Psychol Compass 2020; 14(1): e12514. http://dx.doi.org/10.1111/spc3.12514